
entrainement

MOTEURS INTELLIGENTS

MAC 400 / MAC 800











The MAC motor[®]. AC-servo motors with integrated driver MAC400 and MAC800



The MAC series of brushless servo motors with integrated electronics represents a major step forward. All the necessary electronics in a servo system are integrated in the motor itself.

In the past, a traditional motor system has typically been based on a central controller unit located remote from the motor. This configuration however has the negative effect that installation costs are a major part of the total expense of building machinery.

The basic idea of the MAC motors is to minimize these costs but also to make a component that is much better protected against electrical noise which can be a typical problem when

using long cables between the controller and motor.

The servo motor, hall sensor, encoder and electronics are specially developed by JVL so that together they form a closed unit in which the power driver and controller are mounted inside the motor in a closed section.

The advantages of this solution are:

- De-central intelligence.
- Simple installation. No cables between motor and driver.
- EMC safe. Switching noise remains within motor.
- Compact. Does not take space in cabinet. Typically a 3/5 core cable is used from PLC or similar to MAC motor.
- 115/230V AC for driver

voltage.

- 24VDC for control circuits.
- Option for built-in brake.
- Uses the same expansion modules as the MAC 50-141 series.
- Built-in mains supply filter.
- CE approved/UL pending.
- Low price.

Interface possibilities to the MAC motor:

- From PC/PLC with drivecommands via RS232/RS485/ RS422
- Pulse/dir. or quadrature inputs.
- 10 bit ±10V input for speed or torque control.
- A+B encoder output.
- Register mode via 4 inputs or serial commands
- Option for μPLC built-in.

LD0083-05 GB Date: 21-9-09

- Option for Fieldbus. Profibus– DP, CanOpen, Devicenet, High– speed serial bus etc.
- IP55 and IP65

The MAC motor can be controlled with $\pm 10V$ for speed or torque control with encoder feedback to one master motion controller

Furthermore the MAC motor can replace an arbitrary step or servo system, being based on pulse and direction signals. There is a built-in electronic gear so that the MAC motor can simulate all possible step resolutions.

The MAC motor can thus replace all step- and servo-systems without change in the PLC/PC/controller software.

Adaptation/replacement of existing step motor/servo systems can therefore be achieved quickly.

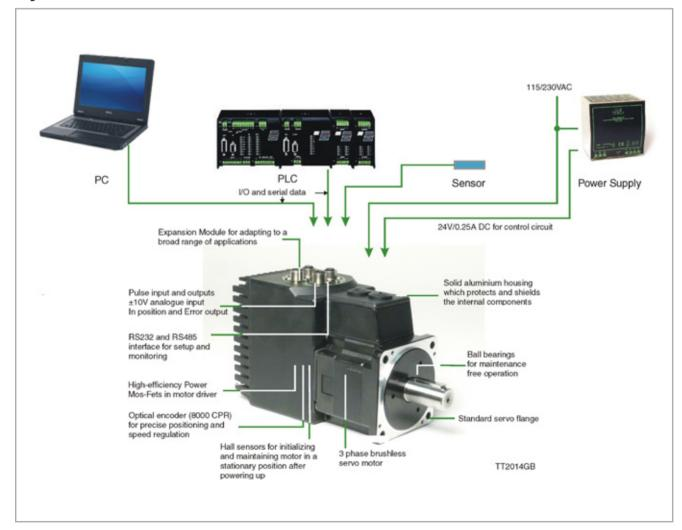
Parameters are set up via the RS232 port from a Windows program.

The supply voltage is 115 or 230VAC for the drive and 24VDC for the control circuit. The motors offer a power of 400 and 750W. Standard flange so that

the MAC motor can replace other servo motors directly without mechanical changes.

The connector can be chosen as DSUB, M12 plug or cable glands. Backlash free and planetary gears in ratios of 3, 5, 12, 20, 100 can be delivered from stock.

System and feature overview



Modes of Operation (Basic Motor)

Gear Mode

In this mode the MAC motor functions as in a step motor system. The motor moves one step each time a voltage pulse is applied to the step-pulse input. Velocity, acceleration and deceleration are determined by the external frequency. Use of an encoder enables monitoring and adjustment during motor operation — a feature that is not possible with a standard step motor system. In addition, the MAC motor also provides a facility for electronic gearing at a keyed-in ratio with analogue speed offset.


Positioning Mode


In this mode the MAC motor positions the motor via commands sent over the RS422 or serial interface. Various operating parameters can be changed continuously while the motor is running. This mode of operation is used primarily in systems where the Controller is permanently connected to a PC/PLC via the interface. This mode is also well suited for setting up and testing systems. Serial Mode (FastMac)

In this mode the MAC motor's registers contain the parameter sets, positions, velocities, etc., required for the actual system. The registers can be selected and executed by a single byte sent via the serial interface. This mode provides maximum utilisation of the MAC motor's features since the MAC motor itself takes care of the entire positioning sequence.

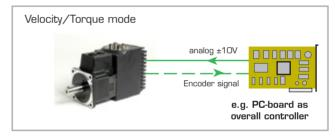
Velocity / Torque Mode

In this mode the MAC motor controls the motor velocity/torque via the analogue input. This mode is typically used for simple tasks or for applications in which an overall unit, such as a PC-board or PLC, controls velocity and positioning. Encoder A and B signals can be connected to the overall controller to close the servo loop.

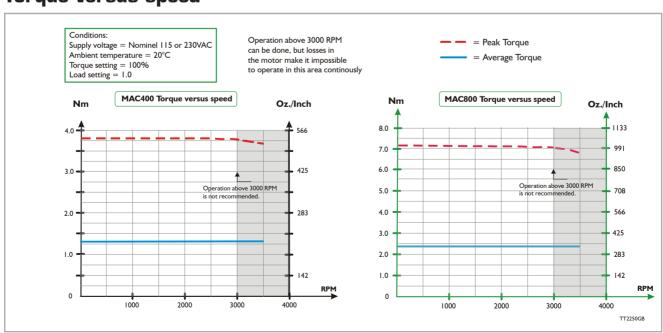




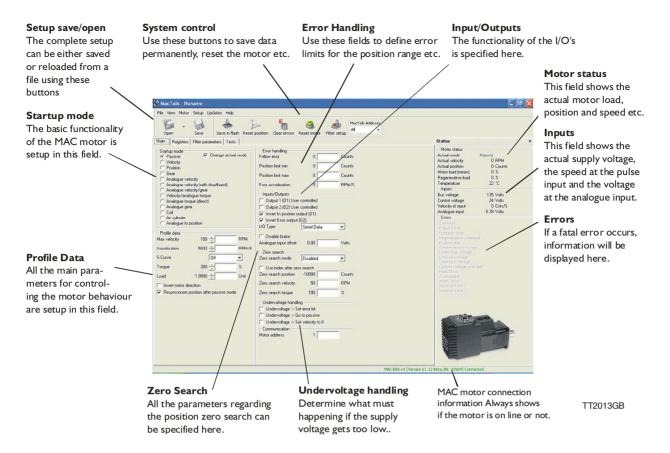




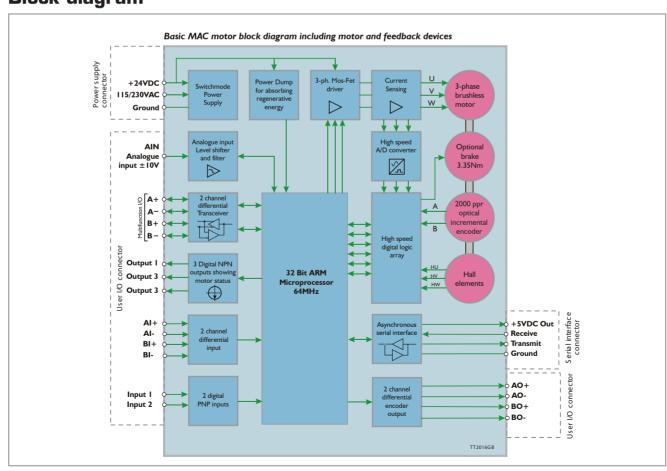
Torque versus speed



Software, MacTalk



Block diagram



Expansion modules

The JVL Integrated motors utilizes the unique module concept. Plug in expansion modules adapt the motor to the application. You can choose connector type, D-Sub. (IP42), cable glands (IP67) or M12 connectors (IP67) and you can choose freely between Profibus, DeviceNet, CANopen or nano PLC communication. A High Speed and wireless

Basic Modules



MACOO-CS

Low cost module, connection directly to basic motor, serial communication not RS232.

- Low cost module
- Cable connected directly to basic motor connector
- User I/O connection
- 10 or 20 meter cable
- NPN outputs



MACOO-B1

General purpose module w/ Sub-D connectors:

- Ideal for pulse/direction, ±10V input or RS232/422/485 interface
- Standard D- Sub conn.
- Home switch input
- LEDs to indicate status. Home switch status. Input power status
- PNP outputs



MACOO-B2

General purpose module w/Cable Glands: otherwise same as -B1.



MACOO-B4

General purpose module w/M12 connectors: otherwise same as -B1, but with USB interface.

Dual supply support for MAC50-141

Programmable Modules



MACOO-R1

Nano-PLC Module w/Sub-D connectors: Standalone operation with 8 DI + 4 DO, RS232/485.

- Ideal for stand-alone operation with sequential program execution
- 8/4 Opto isolated in-/out. 5-30VDC
- Outputs up to 200mA. 10-30VDC
- LEDs to indicate output status Home+power status
 • RS232/RS485 interface



Nano-PLC Module w/Cable Glands: otherwise same as -R1.



MACOO-R4

Nano-PLC Module w/M12 connectors: otherwise same as -R1.

Bus Modules



MACOO-FC4

CAN bus Module w/M12 connectors: Bus, 4 DI/DO and RS232.

- Control and setup
- Logic I/O for high speed start/stop
- CANbus/CANopen DS301/DSP402
- Optional with cable bushes (MAC00-FC2)
- End limit inputs
- Dual supply support for MAC50-141

module add to the possibilities. This means that you have possibilities as with no other motors on the market, and also important, you only pay for what you need. Moreover, if you do not find the feature you need, please contact us, and we will develop your own module. All modules can be delivered with or with cables of up to 20m length.

Bus Modules (continued)



MACOO-FD4

DeviceNet Module w/M12 connectors: Bus, 4 DI/DO and RS232.

- End limit inputs
- Dual supply support for MAC50-141



MACOO-FP2

Profibus Module w/ Cable Glands: Bus, 6 DI + 2 DO and RS232.

- Control and setup through 12Mbit/s profibus-DP
- Logic I/Os for High speed start/stop In position indication. Home switch
- LEDs to indicate status
- End limit inputs
- Dual supply support for MAC50-141



MACOO-FP4

Profibus Module w/M12 connectors: Bus,

- 4 DI/DO and RS232.
- End limit inputs
- Dual supply support for MAC50-141

High Speed Multi-Axis Modules



MACOO-FS1

High Speed Multi-axis Module w. D-Sub connectors and opto-isolated RS485.

- 9.6 460.8kbit
- Up to 255 axes (with repeaters)
- Command broadcast
- Pulse input or output
- Dual supply support for MAC50-141



MACOO-FS4

As module FS1 but with M12 connectors.



MACOO-FR4

High Speed Multi-axis Module w. M12 connectors: RS485 bus w/up to 255 axes.

- Multiaxis operation
- Compatible with SMCopen IEC 61131-3 automation software
- · Advanced motion profiles for robot and xyz tables
- 4I/40 for user purposes
- Open hardware with PIC18F6520 for own sw.
- Dual supply support for MAC50-141

Wireless Modules



MACOO-FB4

Bluetooth Module w/M12 connectors. Controlled from PC, PDA, Cellphone or PLC with Bluetooth

- Standard Bluetooth SPP profile
- Pulse input or output
- External connector for antenna
- Dual supply support for MAC50-141



MACOO-EW4

WLAN Module w/M12 connectors. Controlled from PC, PDA, Cellphone or PLC with WLAN

- Standard WLAN profile
- Pulse input or output
- External connector for antenna
- Dual supply support for MAC50-141

Technical Data

	\L										
Technolo	3,		t-in 2000 PPR encoder, hall s								
Controll		MAC400-D2 and D3	MAC400-D5 and D6 w. brake	MAC800-D2 and D3	MAC800-D5 and D6 w. brake						
Con-	Rated output @ 3000RPM	400W (0.84hp)	400W (0.84hp)	750W (1.00hp)	750W (1.00hp)						
troller	Rated Torque RMS	1.3Nm (184oz-in)	1.3Nm (184 oz-in)	2.38Nm (337.04oz-in)	2.38Nm (337.04oz-in)						
capac-	Peak Torque	3.8Nm (538.13oz-in)	3.8Nm (538.13oz-in)	6.8Nm (962.96oz-in)	6.8Nm (962.96oz-in)						
ity	Inertia (kgcm²)/(oz-in-s²)	0.34/0.004815	0.36/0.005098	0.91/0.01289	1.13/0.016						
	Length	191mm (7.52")	224.5mm (8.84")	174mm (6.85")	210mm (8.27")						
	Weight (without expansion module)	2.3kg (5.11lb)	2.8kg (6.17lb)	3.5kg (7.716lb)	4.3kg (9.48lb)						
Speed ra		0-3000RPM with full to	rgue. Max 3500 RPM.								
	r control system	Sinusoidal wave PWM co		"	"						
Filter:			one inertia load factor paran	neter to be adjusted. Expert t	uning also available.						
Feedbac	k: Standard incremental:		oder 8192 CPR. (Physical 204								
	l absolute multiturn encoder:	Encoder 65535 CPR and		·	,						
	wer supply			rol circuit. Consumption at 1	15-240VAC - see power supply						
P P -		115/230/240VAC for driver circuit. 12–32VDC for control circuit. Consumption at 115–240VAC – see power supp section.									
		Control circuitry consum	ption: MAC800D2 and 3 (wo/	brake) =0.25A @ 24VDC(6W).						
		1	ption: MAC800D5 and 6 (w/b								
Control	mode	* ±10V Speed and Torque									
			phase shifted A+B (Incremen	tal).							
			osition and parameter comma								
		* Gear mode with analog input speed offset + various options.									
		* Sensor zero search or mechanical zero search.									
Flange a	nd shaft dimension	MAC800: Front: 80x80mm. Rear: 80x120mm. Shaft Ø19mm									
. 5 .		MAC400: Front 60x60mm. Rear 60x115mm. Shaft Ø14mm									
POSITIO	N (pulse inputs)				<u>'</u>						
	nd input pulse	Pulse/direction or 90° ph	ase shifted A+B RS422								
	equency	0-8 MHz. 0-1MHz with									
Electron			0, B=1 to10000. Simulation o	fall sten resolutions							
	error register	32 bit	0, B=1 t010000. Simulation 0	an step resolutions.							
	on width	0-32767 pulse									
Position		32 bit. Infinity, Flip over	at 1231 nulses								
	N (serial communication)	32 oit. minity, riip ovci	at ±2 puises.								
		Frank DLC DC ata via DC	122	+ DC222ith arraial ashla M	MacTalk JVL commands, specia						
Commur	nication facility	commands with high sec		t RS232 with special cable. I	viaciaik JVL commands, specia						
C	sination based water	3									
	nication baud rate		(1Mbit/sec motor-to-motor)								
Position		±67 000 000 0-3000 RPM.									
Speed ra		0-3000 RPM.									
	esolution										
	tion range	250 – 444675 RPM/sec									
Addressi	ng	Point to point on RS422. Up to 32 units on the same serial RS232/RS485 interface with built-in expansion mod-									
6 1		ule. Address range 1-254 Max ±4 RPM variance between command and actual speed.									
Speed va		Max ±4 RPM variance b	etween command and actual	speed.							
	TORQUE										
	e speed/torque input. 12bit		sistance. Voltage range max	10 to +32VDC. Offset typical	l <u>+</u> 50mV.						
	g rate at analogue input	750 Hz									
	output signals		ine driver 5V outputs(SN751)	76). 90° Phase shifted.							
	e speed input	+voltage -> CW rotation	n. Shaft view								
Zero spe	ed determination.	0 - rated speed.									
Speed va	ariance at rated speed	Initial error @20°C:		Power Supply: ±10%: 0.0	%						
		±0,5%									
		1 0 2000/ 0 00/-		Ambient temperature 0-4	0°C: ±0,1%						
		Load 0-300%: ±0.0%									
	imit in speed mode	0-300% by parameter									
	imit in speed mode e torque input	0-300% by parameter +voltage (positive torque	e) -> CW rotation. Shaft view								
Analogu Forque c	e torque input control accuracy	0-300% by parameter									
Analogu Forque c	e torque input control accuracy	0-300% by parameter +voltage (positive torque									
Analogu Forque c VARIOU	e torque input control accuracy	0-300% by parameter +voltage (positive torquo ±10% @ 20°C (Reprodu									
Analogu Torque c VARIOU Fatal err	e torque input control accuracy S or brake	0-300% by parameter +voltage (positive torque ±10% @ 20°C (Reprodu	cibility) by fatal error. Adjustable 250	- 444.675 RPM/sec.							
Analogu Torque c VARIOU Fatal err Regener	e torque input control accuracy S or brake	0-300% by parameter +voltage (positive torque ±10% @ 20°C (Reprodue) Controlled deceleration Integrated power dump.	cibility) by fatal error. Adjustable 250 External attachment is possib	- 444.675 RPM/sec.	ver voltage), software position						
Analogu Torque c VARIOU Fatal err Regener	e torque input control accuracy S or brake ative	0-300% by parameter +voltage (positive torque) ±10% @ 20°C (Reprodue) Controlled deceleration Integrated power dump. Error trace back. Overloa	cibility) by fatal error. Adjustable 250 External attachment is possib d l ² t, follow error, function er	- 444.675 RPM/sec. le ror, regenerative overload (ov							
Analogu Torque c VARIOU Fatal err Regener Protectiv	e torque input control accuracy S or brake ative ve functions.	0-300% by parameter +voltage (positive torque) ±10% @ 20°C (Reprodue) Controlled deceleration Integrated power dump. Error trace back. Overloa limit. Abnormality in flas	cibility) by fatal error. Adjustable 250 External attachment is possib d l²t, follow error, function er sh memory, under voltage, ove	- 444.675 RPM/sec. le ror, regenerative overload (ov							
Analogu Torque c VARIOU Fatal err Regener Protectiv	e torque input control accuracy S or brake ative ve functions.	0-300% by parameter +voltage (positive torque) ±10% @ 20°C (Reprodue) Controlled deceleration Integrated power dump. Error trace back. Overloa limit. Abnormality in flast	cibility) by fatal error. Adjustable 250 External attachment is possib d l²t, follow error, function er sh memory, under voltage, ove (Red LED)	- 444.675 RPM/sec. le or, regenerative overload (ov r current, temperature too h							
Analogu Torque c VARIOU Fatal err Regener Protectiv LED fund Output s	e torque input control accuracy S or brake ative ve functions. ctions signals	0-300% by parameter +voltage (positive torque) ±10% @ 20°C (Reprodue) Controlled deceleration Integrated power dump. Error trace back. Overloa limit. Abnormality in flast Power (Green LED), Error 3 general purpose NPN 3	cibility) by fatal error. Adjustable 250 External attachment is possib d l²t, follow error, function er h memory, under voltage, ove (Red LED) 80V/25 mA outputs. Error and	- 444.675 RPM/sec. le or, regenerative overload (ov r current, temperature too hi							
Analogu Torque o VARIOU Fatal err Regener Protectio LED fund Output s	e torque input control accuracy S or brake ative ve functions. ctions signals	0-300% by parameter +voltage (positive torque) ±10% @ 20°C (Reprodue) Controlled deceleration Integrated power dump. Error trace back. Overloa limit. Abnormality in flast Power (Green LED), Error 3 general purpose NPN 3	cibility) by fatal error. Adjustable 250 External attachment is possible 12t, follow error, function erch memory, under voltage, over (Red LED) 80V/25 mA outputs. Error and a with sensor connected to inp	- 444.675 RPM/sec. le or, regenerative overload (ov r current, temperature too hi In position. out (2 formats)							
Analogu Torque c VARIOU Fatal err Regeners Protectiv LED func Output s Zero sea	e torque input control accuracy S or brake ative ve functions. etions signals rch	0-300% by parameter +voltage (positive torque ±10% @ 20°C (Reprodu Controlled deceleration Integrated power dump. Error trace back. Overloa limit. Abnormality in flas Power (Green LED), Error 3 general purpose NPN 3 1: Automatic zero search 2: Mechanical zero search	cibility) by fatal error. Adjustable 250 External attachment is possib d l²t, follow error, function er sh memory, under voltage, ove (Red LED) BOV/25 mA outputs. Error and n with sensor connected to ing th without sensor. (Torque cor	- 444.675 RPM/sec. le ror, regenerative overload (over current, temperature too him position. but (2 formats)							
Analogu Torque c VARIOU Fatal err Regeners Protectiv LED func Output s Zero sea	e torque input control accuracy S or brake ative ve functions. ctions signals	0-300% by parameter +voltage (positive torque ±10% @ 20°C (Reprodu Controlled deceleration Integrated power dump. Error trace back. Overloa limit. Abnormality in flas Power (Green LED), Error 3 general purpose NPN 3 1: Automatic zero search 2: Mechanical zero search MAC800: Radial load: 18	cibility) by fatal error. Adjustable 250 External attachment is possib d l²t, follow error, function er h memory, under voltage, ove (Red LED) BOV/25 mA outputs. Error and h with sensor connected to ing the without sensor. (Torque cor Bkg (20mm from flange). Axia	- 444.675 RPM/sec. le for, regenerative overload (over current, temperature too his In position. but (2 formats) trolled)							
Analogu Torque c VARIOU Fatal err Regener Protectiv LED func Output s Zero sea	e torque input control accuracy S or brake ative ve functions. etions signals rch	0-300% by parameter +voltage (positive torque ±10% @ 20°C (Reprodu Controlled deceleration Integrated power dump. Error trace back. Overloa limit. Abnormality in flas Power (Green LED), Error 3 general purpose NPN 3 1: Automatic zero search 2: Mechanical zero search MAC800: Radial load: 18 MAC400: Radial load: 24	cibility) by fatal error. Adjustable 250 External attachment is possib d l²t, follow error, function er sh memory, under voltage, ove (Red LED) BOV/25 mA outputs. Error and n with sensor connected to ing th without sensor. (Torque cor	- 444.675 RPM/sec. le for, regenerative overload (over current, temperature too his In position. but (2 formats) trolled) I load: 11kg xial load: 9.8kg.	ver voltage), software position igh.						

Technical Data (continued)

Mechanical time constant. (motor)	0.428±10% ms
Electrical time constant. (motor)	4.122±10% ms
Standards	CE approved/UL pending
Protection	IP55 and IP65

Basic motor connector:	RS232 serial	IN/OUT: User I/O	Power	Power				
(Other functions available with expan-	interface (1)		(3)	(control circuitry)				
sion modules)	1: +5VDC out	1: Ground	5: A+ MultifunctionI/O	1:P+	L1: 115/230VAC	PD: Power Dump		
	2: Rx (5V)	2: Analog in	6: A- MultifunctionI/O	2:P-	N: 115/230 VAC	BO: Bus output		
	3: Tx (5V)	3: Out1 (Error)	7: B+ MultifunctionI/O		PE: Earth	CM: Common		
	4: Ground	4: Out2 (In pos.)	8: B- MultifunctionI/O		PE: Earth			
Basic motor connector: (J1B)	1: GND	6: IN1	11: B+	16: BO-				
(Not supported by expansion modules	2: AIN	7: A+	12: Ao-	17: BI-				
at present time)	3: 01 (Error)	8: IN2	13: B-	18: AI+				
	4: 02 (Input)	9: A-	14: BO+	19: GND				
	5: 03	10: A0+	15: BI	20 Al1				

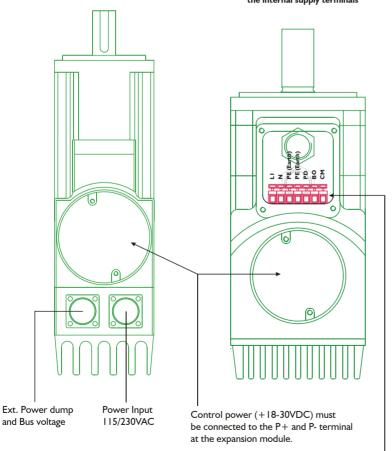
Power Supplies

The Integrated MAC400 and MAC800 motors have a complete 90-240VAC power supply built in and furthermore only requires an 18 to 30 VDC for the control circuitry. Having 2 independant supply circuits offer the feature

MAC400 supply connections

that the supply voltage for the power circuitry (90-240VAC) can be removed for safety reasons while the control circuitry can keep operating and thereby keep the position counter updated and keep other vital functions.

MAC800 supply connections Remove the lid to access the internal supply terminals



Main power, internal bus voltage and power dump is accessible through these spring contacts placed under the top lid.

Main power must be 115 or 230VAC.

External Power Supplies

For external low voltage supply JVL can deliver a wide variety of high quality switchmode powersupplies. Power Supply PSU24–075 is recommended for control power supply. For detailed information ask for separate



MAC motor selection chart

MAC Motors feature overview including expansion modules

MAC Motors feature over	rview incli	uaing exp	ansion mo	auies						
Feature Type	Unbalanced async. serial interface For setup/sending commands	Balanced async. serial interface For setup/sending commands	±10V Analogue input For controlling speed/torque Also used for zero search	Pulse inputs Accepts pulse and direction or quadrature encoder signal	Pulse outputs 90 degree phase shifted outputs from internal encoder	Digital user inputs For control of program flow or motor start/stop	Digital user outputs For indicating the motor status or as output from the program	Ext. connector type	Protection class	Integrated brake
Basic MAC motors										
MAC50,95,140,141-A1 Basic MAC motors IP42	5V TTL 19.2kbaud Full Duplex	RS422 3) 19.2kbaud Full Duplex	✓	RS422 3) 2.5Mhz or 150kHz (LP)	RS422 3) 4096 cpr	No	Motor stat. 2 x NPN 25mA	AMP Molex JST	IP42	
MAC50,95,140,141-A3 Basic MAC motors IP67	5V TTL 19.2kbaud Full Duplex	RS422 3) 19.2kbaud Full Duplex	✓	RS422 3) 2.5Mhz or 150kHz (LP)	RS422 3) 4096 cpr	No	Motor stat. 2 x NPN 25mA	AMP Molex JST	IP67 1)	
MAC400/800-D2/D5 Basic MAC motors IP55 or IP65	5V TTL 19.2kbaud Full Duplex	RS422 3) 19.2kbaud Full Duplex	✓	RS422 3) 2.5Mhz or 150kHz (LP)	RS422 3) 8192/ 8000 cpr	No	Motor stat. 2 x NPN 25mA	AMP Molex JST	IP55/ 65	
MAC400/800-D3/D6 Basic MAC motors IP55 or IP65	5V TTL 19.2kbaud Full Duplex	RS422 3) 19.2kbaud Full Duplex	√	RS422 3) 2.5Mhz or 150kHz (LP)	RS422 3) 8192/ 8000 cpr	No	Motor stat. 2 x NPN 25mA	AMP Molex JST	IP55/ 65	✓
Expansion modules										
MACOO-CS Conn. module w/cable glands No electronic features added	5V TTL 19.2kbaud Full Duplex	RS422 3) 19.2kbaud Full Duplex	✓	RS422 3) 2.5Mhz or 150kHz (LP)	RS422 3)	No	Motor stat. 2 x NPN 25mA	Cable Gland	IP67 1)	
MACOO-B1 Connector module w/DSUB connectors	RS232 19.2kbaud Full Duplex	RS422 3) 19.2k Full Duplex	✓	RS422 3) 2.5Mhz or 150kHz (LP)	RS422 3)	No	Motor stat. PNP 10-32V 100mA	DSUB	IP42	
MACOO-B2 Connector module w/cable glands 2)	RS232 19.2kbaud Full Duplex	RS422 3) RS485 19.2k Full Duplex	✓	RS422 3) 2.5Mhz or 150kHz (LP)	RS422 3)	No	Motor stat. PNP 10-32V 100mA	Cable Gland	IP67 1)	
MACOO-B4 Connector module w/M12 connectors	RS232 19.2kbaud Full Duplex	RS422 3) RS485 19.2k Full Duplex	✓	RS422 3) 2.5Mhz or 150kHz (LP)	RS422 3)	No	Motor stat. PNP 10-32V 100mA	M12	IP67 1)	
MACOO-R1 Nano PLC w/ DSUB connect.	RS232 19.2kbaud Full Duplex	RS485 19.2kbaud Half Duplex	✓	No	No	6 Inputs Opto isol. 5-30V	4 Outputs PNP 10-30V 300mA	DSUB	IP42	
MACOO-R3 Nano PLC w/cable glands 2)	RS232 19.2kbaud Full Duplex	RS485 19.2kbaud HalflDuplex	✓	No	No	6 Inputs Opto isol. 5-30V	4 Outputs PNP 10-30V 300mA	Cable Gland	IP67 1)	
MACOO-R4 Nano PLC w/M12 connectors	RS232 19.2kbaud Full Duplex	RS485 19.2kbaud HalflDuplex	✓	No	No	6 Inputs Opto isol. 5-30V	4 Outputs PNP 10-30V 300mA	M12	IP67 1)	
MACOO-FS1 High speed serial RS485 Multiaxis	RS232 19.2kbaud Full Duplex	RS485 460 kBaud Opto isol.	✓	RS422 3) 2.5MHz or 150kHz	RS422 3)	4 Inputs Opto isol. 5-30V	2 Outputs PNP 10-32V 25mA	DSUB	IP42	
MACOO-FR4 High speed serial RS485 Multiaxis. Interf. to IEC61131-1	No	RS485 230kbaud Opto isol.	✓	No	No	4 Inputs Opto isol. 5-30V	4 Outputs PNP 10-30V 300mA	M12	IP67 1)	
MACOO-FP2 Profibus DP w/cable glands 2)	RS232 19.2kbaud Full Duplex	No	✓	No	No	6 Inputs Opto isol. 5-30V	Motor status PNP 10-32V 25mA	Cable Gland	IP67 1)	
MACOO-FP4 Profibus DP w/M12 connectors	RS232 19.2kbaud Full Duplex	No	✓ 4)	No	No	4 Inputs Opto isol. 5-30V 4)	Motor status PNP 10-32V 25mA 4)	M12	IP67 1)	
MACOO-FC4 CANopen w/M12 connectors	RS232 19.2kbaud Full Duplex	No	✓ 4)	No	No	4 Inputs Opto isol. 5-30V 4)	2 Outputs PNP 10-32V 25mA 4)	M12	IP67 1)	
MACOO-FD4 DeviceNet w/M12 connectors	RS232 19.2kbaud Full Duplex	No	✓ 4)	No	No	4 Inputs Opto isol. 5-30V 4)	2 Outputs PNP 10-32V 25mA 4)	M12	IP67 1)	
MACOO-FB4 Bluetooth module	RS232 19.2kbaud Full Duplex	RS422 3) RS485 19.2k Full Duplex	✓	RS422 3) 2.5MHz or 150kHz (LP)	RS422 3)	No	Motor stat. PNP 10-32V 100mA	M12	IP67 1)	

TT2012GB

¹⁾ IP67 protection class is only possible if the basic MAC motor also offers IP67 2) Can be ordered without cable (eg. MAC00-CS) or with cable in metre 2, 10 or 20 (eg. MAC-CS-10).

³⁾ Either pulse input, pulse output or serial must be chosen. Not all of them at the same time.

⁴⁾ Only a total of 4 I/O terminals are available.

Planetary and cycloidal (robot) gearheads

JVL offers a wide range of both planetary and cycloidal (robot) gears. They fit either directly or by means of

- Sealed Ball Bearings
- High Reliability, High Efficiency Design
- NEMA Mounting Standards

adaptors on the MAC400 and MAC800 motors. gear ratios can be from 1:3 to 1:1000. Se separate datasheets for

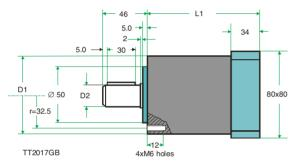
- High Shaft Loading Capacity
- Low Backlash Design
- Strong, Caged Roller Bearings

detailed information

• Precision Input Pinion with Balanced Clamp Collar

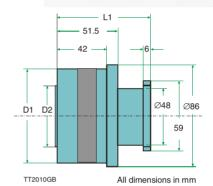
HTRG type gears:





HSPG type gears:



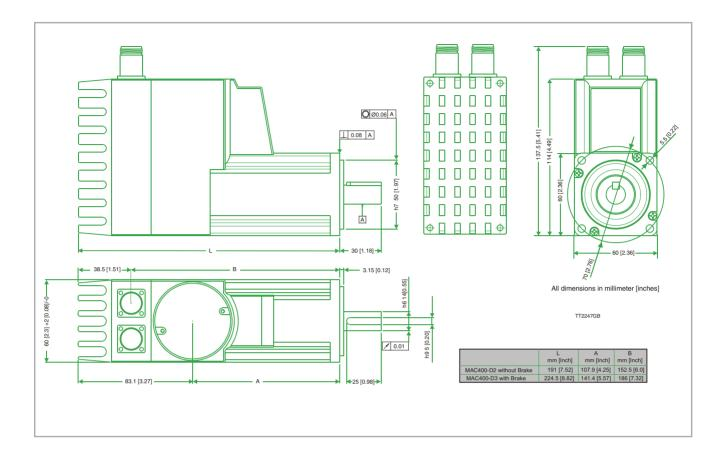


Model.	Back-	Gear	Effi-	Rated	Emerg	Inertia	Noise	Radial	Axial load	Weight	L1 [mm]	D1	D2
	lash	ratio	ciency	torque	stop	at motor	[dB(A)]	load @	[N]	[kg]		[mm]	[mm]
	[arc		[%]	>10000	Torque	shaft		mid length.					
	min]			Hours	[Nm]	[kg*cm ²]		100rpm					(h7)
				[Nm]		_		[N]					
HTRG08N003MHP70119MC	15	3	97	40	180	0.74	<70	1300	1460	4.0	117.5	85	19
HTRG08N005MHP70119MC	15	5	97	50	200	0.46	<70	1300	1460	4.0	117.5	85	19
HTRG08N012MHP70119MC	15	12	94	70	250	0.48	<70	1300	1460	4.6	142	85	19
HTRG08N020MHP70119MC	15	20	94	70	250	0.48	<70	1300	1460	4.6	142	85	19
HSPG140-33-SAA-N23	<1	33	>90	37	670		-	11500	17000	6.4		140	92
HSPG140-139-SAA-N23	-1	139	>90	78	670		1_	11500	17000	6.4		140	92

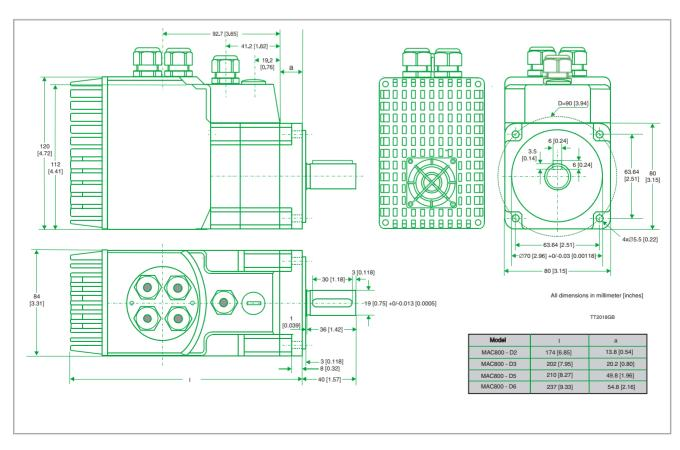




Mechanical dimensions MAC400



Mechanical dimensions MAC800



AC servo motors MAC400 and MAC800

Ordering information

MAC400 - D2

Motor Type **AC-brushless**

Rated Output -400: 400W

800: 750W

Housina 2: IP55 3: IP65

> 5: IP55 w. brake 6: IP65 w. brake

D: Standard. 3000 rpm.

Accessories

RS232-9-1 Cable for PC

RS232-9-1-Mac Cable for PC with built in RS232 converter

Software for set-up of Mac motor MacTalk MacRealO Expert tool for programmers MacComm0CX OCX/ActiveX driver for Windows MAC00-xx Expansion modules. See page 5

24VDC Power Supply for control circuit PSU24-075

WP0203 Mains supply cable - 3m, 230VAC for MAC400 WP0303 Mains supply cable - 3m, 115VAC for MAC400

WP0102 Brake cable - 2m for MAC400

Get started quickly! Starter Kit (MAC400-D1-KIT): Contains all neccessary parts to get started

The kit consists of: Motor, Expansion Module, Software,



Starter Kit (MAC800-D1-KIT): Contains all neccessary parts to get started

The kit consists of: Motor, Expansion Module, Software, PC Cable and Power Supply

MAC 800-D2 MACOO-B1 MacTalk RS232-9-1 PSU24-060



JVL Industri Elektronik A/S

Blokken 42

DK-3460 Birkerød. Denmark

Tel: +45 4582 4440 Fax: +45 4582 5550 E-mail: jvl@jvl.dk www.jvl.dk





Siège social & service technique :

Z.A Ahuy-Suzon 17 rue des grandes Varennes B.P 46 - 21121 AHUY

Tél: 03 80 55 00 00 fax: 03 80 53 93 63

infos@transtechnik.fr

www.transtechnik.fr

Bureau Paris :

12 avenue des Andes Bâtiment A 91967 COURTABOEUF Cedex

Tél: 03 80 55 00 00 Fax: 03 80 53 93 63

■ Bureau Lyon :

Espace Florentin 71 chemin du moulin Carron 69570 DARDILLY

Tél: 03 80 55 00 00 Fax: 03 80 53 93 63